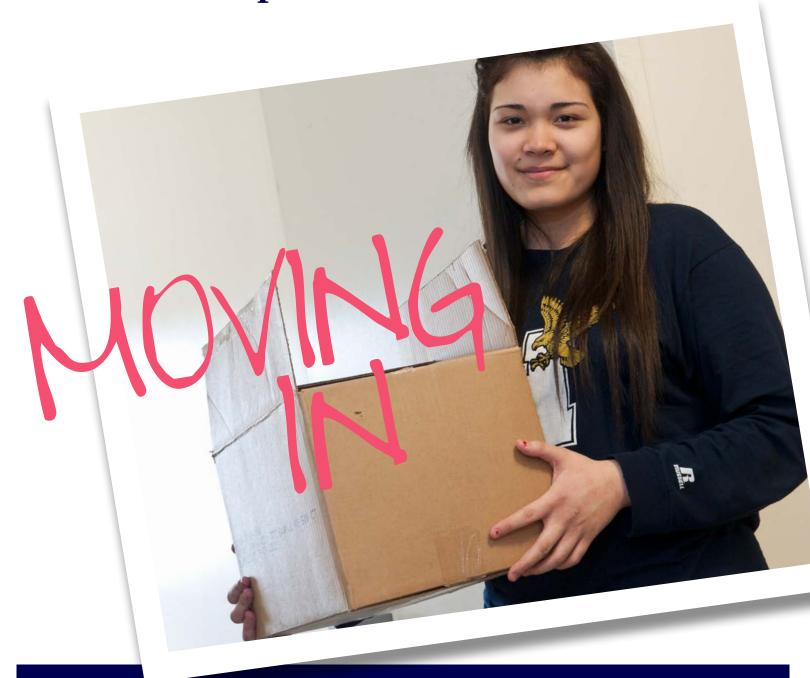




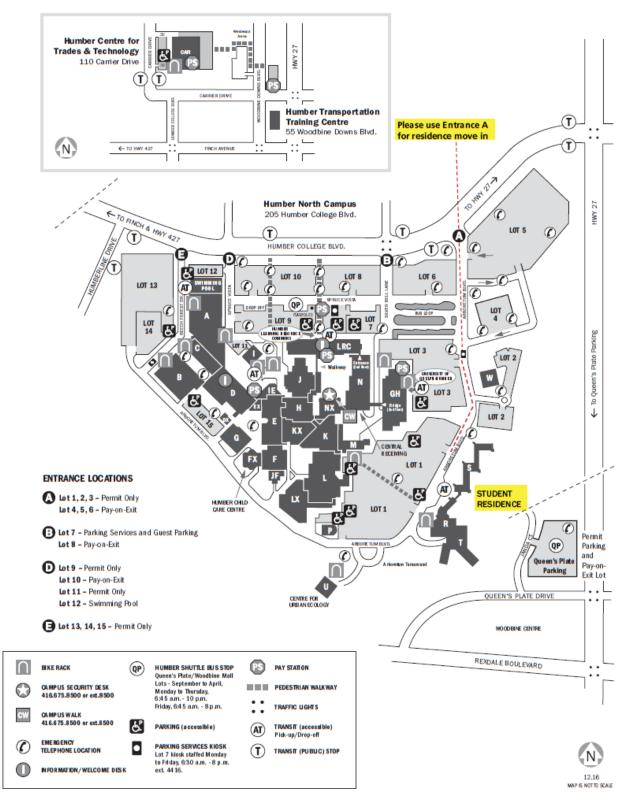
Everything you should the bis should

## North Campus Student Residence Fall 2023



# North Campus Map





# Moving In, What To Do, What To Bring

#### **Completing Your Residence Registration**

Read all information on the residence website http://www.humber.ca/residence. To maintain your space in residence, your fees must be paid by the following due dates:

**July 10, 2023:** First Installment of Residence Fees due (For Guelph-Humber students, \$500 deposit is also due.)

November 13, 2023: Second installment of Residence Fees due.

#### Cancellation

If, prior to arriving, you decide NOT to move into Humber Residence, you must cancel your application online by logging into the residence portal at https://humber.starrezhousing.com/StarRezPortalX/. Phone calls and emails are not acceptable methods of cancellation. Students who cancel AFTER August 1, 2023 forfeit their \$500 deposit and will be responsible for Residence Fees for up to 60 residence nights beginning Move In Day, unless a suitable external replacement is found.

#### Insurance

As the Resident, you are responsible for ensuring that you have sufficient personal insurance to cover any damages or loss to your belongings or personal injury, including for your guests. Check to see if your guardians' insurance policy includes coverage while living in Residence.

#### First Year Resident Move In

Residence Move In Day for first year residents is on Sunday, August 27, 2023. To ensure a smooth move experience, your move in time slot is as follows:

- 8am Noon: Residents with last names from A K
- Noon 4 pm: Residents with last names from L Z

#### **Returning Resident Move In**

Move in for returning residents begins on Friday, September 1, 2023.

#### **Planning For Your Move**

Make sure you read the "What to Bring" section, as items not meeting residence guidelines will be turned away. We have had students arrive with a truckload of items which had to be sent back as there is no space, so read this section carefully!

# Remember: Pack your items in proper boxes. Bags rip quickly!

- Bring your own cart/dolly for moving your things in. There is usually a substantial distance from your vehicle to your room. We do not have carts available.
- Additional furnishings cannot block entrance/exit doors or vents in your room/suite. Furnishings must be free-standing and in good condition.
   Additional furnishings become the responsibility of the resident and are used at your own risk. Upholstered furnishings (your own mattress, futons, couches) are not permitted due to potential pest issues.
- Unusual pieces must be approved by the Residence Manager upon move in. Unacceptable pieces must be removed immediately. Additional furnishing must be removed at time of move out or you will be charged disposal fees.
- Please leave your family pets at home. We love pets, too, however, we
  cannot allow your pets to enter the buildings. Our parking lot is not shaded
  and can become extremely hot and dangerous for pets left in a car.
- If you cannot move in by 12:00p.m. noon on the first day of class, you
  must advise the Residence Office at: resmail@residence.humber.ca or
  your space may be forfeited.

#### **Inventory Report**

Each student must complete their room inventory report within 48 hours of checking in. To complete the inventory report, please go to <a href="https://humber.starrezhousing.com/StarRezPortalX/">https://humber.starrezhousing.com/StarRezPortalX/</a>. You must indicate the condition of the items in your room on this report. Your inventory report is only for comparison purposes when you move out, and is not reviewed for immediate issues or repairs. At move out you will be charged for any damages, cleaning or missing items which were not indicated on your inventory report upon move in.

#### **Room Repairs**

To report any maintenance issues, room repair requirements, or safety issues, you MUST complete a work order on: <a href="https://humber.starrezhousing.com/">https://humber.starrezhousing.com/</a> StarRezPortalX/ OR contact the front desk for assistance. Any urgent matters, such as water leaks, should be reported immediately to avoid damage.

#### **Decorating Your Room**

Remember that you will be held responsible for any damages to your room or suite. Do not make permanent changes, such as painting, installing tiles or permanent carpeting, putting nails in the walls or using duct tape for posters. Use painter's tape ONLY to hang your posters and photos, and remove gently to avoid damage to the paint in your room. We suggest using wall decals that cling to the wall without leaving adhesive residue on the wall. Residents are also not permitted to post or paint anything on exterior windows or doors. Each room has a bulletin board outside the room to post materials.

As stated in the Code of Conduct, no postings will be permitted on hallway and common area walls in residence. Please keep in mind that your personal bulletin board postings must be appropriate for community living standards and the comfort level of all residents.

# The Big Day!



### First Year Student Move In Day is Sunday, August 27, 2023

#### **Move In Day Instructions:**

- 1. Arrive at the residence on the move in day during your assigned time slot (page 3 of this document).
- Follow the signs to the residence. Please park your vehicle in Parking Lot 1, adjacent to the residence building. DO NOT UNLOAD YET.
- 3. Follow the signs to the residence registration tent.
- 4. Once you have been checked in your will receive your residence key card and be told what room you have been assigned. Follow the directions of the staff to the unloading area for your room. From the unloading area, you will be moving your belongings to your room.
- 5. After you have unloaded, return your vehicle to the parking lot.
- 6. Complete the inventory report provided online at https:// humber.starrezhousing.com/StarRezPortalX/. If you have any problems with your room, report it to the Front Desk or enter it on https://humber.starrezhousing.com/StarRezPortalX/. To have repairs completed, see the Room Repairs section on page 3.

Don't forget to attend your Welcome Meeting! Your mandatory Welcome Meeting will be at 7:00pm on Sunday, August 27. More details will be in the email you receive on check in!

#### If you are moving in AFTER 4:00pm on August 27:

- 1. Follow the signs to the residence. Please park your vehicle in Parking Lot 1, adjacent to the residence buildings.
- 2. Leave your move in helpers in the car and go to R Building Front Desk to check into your room.
- 3. Once you have been checked in, you will receive your residence key card and be told what room you have been assigned.
- 4. Complete the inventory report provided online at myresidence.humber.ca/starrezportal. If you have any problems with your room, report it to the Front Desk or enter it on myresidence.humber.ca/starrezportal. To have repairs completed, see the Room Repairs section on page 3.

#### **Important Note on Guests:**

From 8:00a.m. on August 27 - 8:00a.m. on September 5 (i.e. Orientation), no guests will be permitted, with the exception of friends and family members who may temporarily enter the Residence to help Residents with their move. Year round, minors (17 years of age and younger), are not the Age of Majority in Ontario, and are not permitted to stay as guests in residence during the overnight period of 12:00a.m. - 7:00a.m.

### **Recommended Emergency Kit**

- Flashlight with extra batteries
- Any medicine you may need, including general pain reliever
- Thermometer
- Face masks
- · Disposable gloves
- Hand sanitizer

### **What NOT to Bring to Residence**

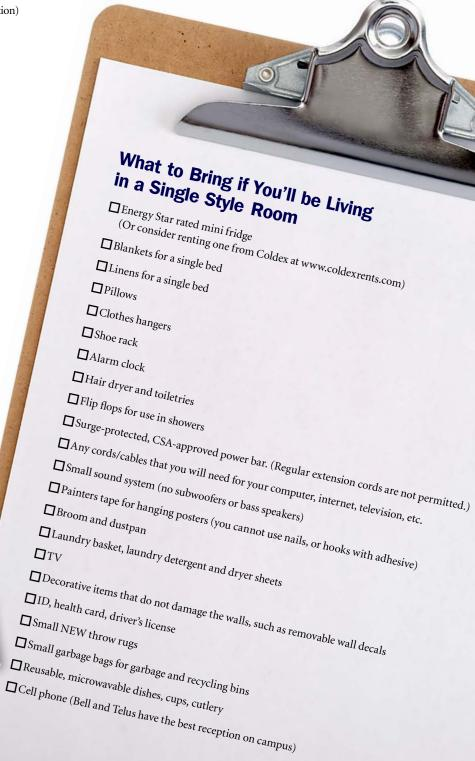
- Cooking appliances, such as griddles, George Foreman type grills, hot plates, toaster ovens, deep fryers, induction stove tops, etc.
- Microwave ovens
- Large stereo/sound systems /subwoofers
- Nails or hooks with sticky tape (you may only use painter's tape)
- Pets of any kind (including fish/reptiles/ insects)
- Candles or incense
- Couches, futons, or any other upholstered furniture
- Beer bottles or large volume alcohol containers (such as kegs, mini kegs, Texas mickeys)
- Weapons, including BB or paint ball guns, swords, etc.(even toy or replicas of these items)
- Fireworks, firecrackers or other explosives
- Suite residents only: fridges of any size, as a fridge is included in the suite

# Single Style Rooms

### IF YOU'LL BE LIVING IN A SINGLE STYLE ROOM

What is Included in Your Single Style Room (approximate size 8'6"x 11'5", may vary by location)

- Single bed (twin size 36"x 80")
- Space under the bed for storage containers
- Mattress and mattress cover
- · Wardrobe or closet with small dresser
- · Desk with chair
- Shelving above desk
- · Fluorescent light over desk
- Curtains
- Sheet flooring (not carpeted)
- · Towel bar and hooks
- · Ceiling light or swing arm lamp
- · Medicine cabinet
- Smoke detector
- · Garbage and recycling containers





# Suite Style Rooms

### IF YOU'LL BE LIVING IN A SUITE STYLE ROOM

What is Included in Your Suite Style Room

**Bedrooms** (approximate size 9'3"x 13')

· Captain's style double bed with two pull out drawers, mattress and mattress cover

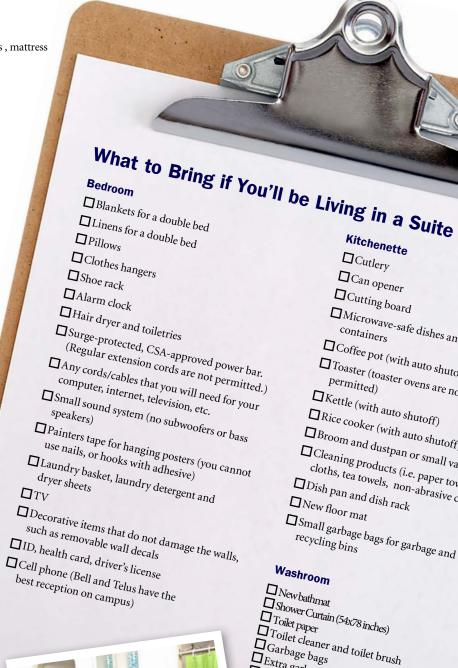
- Closet with shelving
- Desk with chair
- Desk lamp
- Blinds
- Carpet in the bedrooms
- Ceiling light

#### Kitchenette (approximate size 14'x 8'8")

- Full size fridge with freezer
- Microwave
- Single sink
- Cupboards
- Kitchen table and two chairs
- Cement style floor
- Ceiling light
- Smoke detector
- Garbage and recycling containers

#### **Washroom** (approximate size 4'x 8'8")

- Toilet
- Sink
- Limited shelving
- Shower (students bring their own shower curtain)
- Mirror
- Ceiling Light



## Kitchenette

- $\square_{\text{Cutlery}}$
- □Can opener
- Cutting board
- Microwave-safe dishes and storage
- ☐ Coffee pot (with auto shutoff)
- Toaster (toaster ovens are not
- ☐ Kettle (with auto shutoff)
- ☐ Rice cooker (with auto shutoff)
- $\square$  Broom and dustpan or small vacuum Cleaning Products (i.e. paper towels, dish cloths, tea towels, non-abrasive cleanser)
- Dish pan and dish rack
- DNew floor mat
- □ Small garbage bags for garbage and

## Washroom

- □ Newbathmat Shower Curtain (54x78 inches) Toilet paper Toilet cleaner and toilet brush
- Garbage bags Extra garbage can



#### **North Campus**

203 Humber College Boulevard, Toronto, Ontario, Canada, M9W 6V3

Contact the North Residence at: 416-675-6622 ext. 77201 resmail@residence.humber.ca

### Click here to see residence before you arrive!

Don't forget, you must be aware of your responsibilities as a resident. Ensure that you have read the **Student Residence Handbook** and your **Room and Dining Agreement** before you arrive.

